

JPLORER 2.0

Our Xplorer series campers are the most versatile and innovative campers we've ever made. Coming with an integrated staircase, premium living inclusions as standard, and build features that make it extremely capable offroad, it's ideal as both a weekender or big lap companion.

Purposely designed to fit in the garage, the Shorty measures up at just 1980mm high meaning that, after a trip, it can be quickly unpacked, charged up, and stored more securely and conveniently, within the comfort of your own home.



Overseas model shown. Subject to change without notice.

LIFE WITHOUT LIMITS

PLORER



NEXT GEN EXPLORATION

Offering up the same hallmark features from our original, best-selling model – great value for money, bucket loads of storage, and a comfortable, practical setup – the Shorty brings some key new additions to the table.

The 2.0 offers an impressive 2.2 tonne carrying capacity, has a well-equipped 12V system, and is ready for adventures offroad. Most importantly, the Shorty has been engineered so that you're able to store it away in even a small inner city apartment garage.

The 2.0 is perfect for anyone after anything from a weekend away right through to those after a camper ready for a big lap.

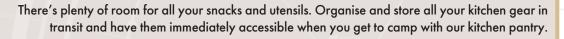
PREMIUM LIVING AS STANDARD



Our integrated kitchen makes it easy to cook up a storm. The kitchen comes with a pop-out sink, and a massive prep bench with plenty of room to put the Weber and still work.

KITCHEN









Set it up in under one minute with one person, our Queen Tent will give you a great night's sleep. It's got lighting & power inside, plus you're able to leave all your bedding inside while travelling.

ROOFTOP TENT





Free standing with over 13.5m2 of total coverage, our awning gives you a perfect outdoor living space. For convenience, it can be set up in under a minute with one person and has inbuilt lighting.

GO ANYWHERE. TAKE EVERYTHING.

NO MORE **LADDERS**

Who likes ladders anyway?

Our integrated staircase makes it easy to get up into bed, no matter whether you've got a bung leg or decided to have a big night around the fire.

The staircase is complimented with guided lighting, storage compartments, and a handrail to make accessing the rooftop storage or tent easy. It's safer, less strenuous, and allows campers of all ages to get out and enjoy the outdoors.




THE GREAT ALL-ROUNDER

Integrated lighting



Rear Recovery Point



12V Control Panel



The Xplorer 2.0 camper trailer comes packed with a range of great features.

- Rated to 2.2 tonne
- 12" electric brakes
- Heavy-duty suspension
- Two water tanks totalling 170L capacity
- Easily accessible control panel and fuses
- External power (12V USB / Cig)

Water tank isolators

MADE

PRACTICAL

- Additional shelves now standard
- 2x 100Ah AGM batteries as standard
- 2x rear-mounted recovery points
- Flush-mount switches
- Stairway lighting



FEATURES:

BODY: Gullwing doors with heavy-duty gas struts, lockable compression door locks, automotive rubber weather seals, 4 x stabiliser legs

STORAGE: Space for 2 x 20L + 2 x 15L jerry cans, 1 x 9kg gas, 96L fridge slide, 170L water storage (100L front, 70L rear), Weber® BBQ and generator storage

12V POWER: 2 x 12V cig points, 2 x USB ports, LED lights under gullwing doors, Hardkorr solar regulator, 2 x 100AGM battery, Hardkorr 12V lights

AWNING: Hardkorr 270° awning wtih inbuilt Tri-Colour lighting - NEW larger awning size

TRIM: Black alloy checkerplate on wheel guards and side rails

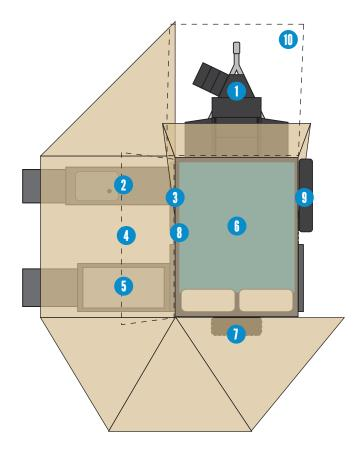
STAIRCASE: Integrated staircase to access rooftop tent

WHEELS: 16" alloys rims (265/75/16) with MT tyres and 12" electric brakes

IENT: Queen-size dual lift roof top tent with integrated LED lighting and USB ports, 140mm foam mattress. Internal dimensions: 1520 x 2140mm

KITCHEN: Includes pop-out sink, 12V water pump, prep bench, front hose connection with hot water tap, pantry, and Dometic 2-burner stove.

SET-UP TIME: 2-5 minutes



CONSTRUCTION:

CHASSIS: Hot-dip galvanised steel 150mm x 50mm x 3mm

BODY: 3mm aluminium body, steel front steps

CAMPER HITCH: Premium AL-KO 360° 50mm hitch (standard)

SUSPENSION: Heavy-duty independent big-bore gas shocks

HUB BEARINGS: Heavy-duty, PCD 6x139.7

PAINT FINISH: Impact-resistant 4-step electrocoating

JOCKEY: ARK XO 750

SPECIFICATIONS:

TOTAL LENGTH: 4,100mm
TOTAL WIDTH: 1,980mm

TOTAL HEIGHT: 1,980mm (to top of closed rooftop tent)

1,900mm (under doors - kitchen side)
1,800mm (under doors - driver side)

GROUND CLEARANCE: 500mm (from water tank)

WHEELTRACK: 1,640mm

DEPARTURE ANGLE: 25.3°

RAMP OVER ANGLE: 59°

TARE WEIGHT (DRY): 1,300kg

ATM WEIGHT: 2,200kg

BALL WEIGHT: 100kg - 140kg (loaded)

WATER CAPACITY: 100L front tank + 70L rear tank

WHEELS & TYRES: 265/75 R16 MT (31.6")

FRIDGE SLIDE: Space for optional 96L fridge, with additional

slide-out prep bench.

STORAGE: 3,450L (approximately)

- 1. Integrated staircase
- 2. Modular kitchen
- Z. Modolal Kilchell
- 3. Modular pantry
- 4. 270 degree awning
- -. 270 degree dwi
- 5. Fridge slide
- Rooftop tent
- 7. Spare wheel
- · · · oparo ····ico:
- 8. Electrical control box
- 9. Shower tent
- 10. Stair covering

- 1	
١	
1	
8	

