

EASY STAIR ACCESS TO ROOFTOP TENT SPACE



JPLORER 2.2

The HKC Xplorer camper trailer is the most versatile, innovative trailer we've ever made.

With its modular interior fitout, exclusive easy-access integrated staircase and intelligently-designed rooftop tent and 270° awning, this camper trailer is quick to set up and an absolute pleasure to use. Add to that up to an 850kg carrying capacity and you'll never need to compromise on your adventure.

And when you're not on holiday, it's easy to convert the trailer to carry goods or equipment. It's a true game changer.



LIFE WITHOUT LIMITS





READY FOR ANYTHING.

Whether you're heading out bush or to the beach, the Xplorer camper trailer will get you there and back without missing a beat.

Boasting a full 150mm x 50mm x 3mm hot dipped galvanised chassis, 265/75 R16 mud-terrain tyres (including two full-sized spares), dual independent big bore gas shocks and heavy-duty wheel bearings, the Xplorer camper trailer will handle tough terrain with ease.

With its lightweight aluminium body, you can tow the Xplorer with basically any offroad-capable vehicle.

INCREDIBLY CUSTOMISABLE

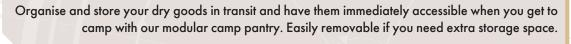
With the Xplorer camper trailer, you're not limited to a single pre-set configuration. Rather, you can customise the storage space and equipment to suit the way you want to use it.



Want a convenient integrated solution to prepare and cook meals while at camp? Just add in one of our removable modular kitchens. It's got a 2-burner gas stove and plenty of storage space for preparation.

KITCHEN









Our dual-lift hard shell rooftop tent is simple for one person to set up and pack down, and will give you an excellent night's sleep. It is easy to access via the Xplorer's integrated staircase.

ROOFTOP TENT



The Hardkorr awning is one of the largest on the market, with 13.5m2 of total coverage. It can handle up to 30kt of wind without poles, and is designed for easy single-person setup.



GO ANYWHERE. TAKE EVERYTHING.

NO MORE LADDERS.

A common complaint about camper trailers with rooftop tents is that you have to use a ladder to enter and exit your tent.

With the Xplorer, the game has totally changed. It's the first camper trailer in Australia to feature a staircase integrated into the trailer itself*, making it much safer and less strenuous to access your tent.


It's one of the many clever touches which sets Hardkorr camper trailers apart from the rest.

* patent pending



THE GREAT ALL-ROUNDER

Rear Shelving



Rear Recovery Point



12V Control Panel



TO EXPLORE.

The Xplorer camper trailer just got an upgrade to make the best even better.

- Now rated to 2.2 tonne
- 12" electric brakes
- Upgraded suspension
- Extra 70L water tank (for 170L total storage)
- Repositioned control panel and fuses
- External power (12V USB / Cig)

Water tank isolators

NEW FEATURES

- Additional shelves now standard
- 2x 100Ah AGM batteries as standard
- 2x rear-mounted recovery points
- Flush-mount switches



FEATURES:

BODY: Gullwing doors with heavy-duty gas struts, lockable compression door locks, automotive rubber weather seals, 4 x stabiliser legs

STORAGE: Space for 2 x 20L jerry cans, 1 x 9kg gas, 96L fridge (chest or upright), 170L water storage (100L front, 70L rear), Weber® BBQ and generator storage

12v POWER: 2 x 12v cig points, 2 x USB ports, LED lights under gullwing doors, Hardkorr solar regulator, 2 x 100AGM battery, Hardkorr 12v lights, 240V

AWNING: Hardkorr 270° awning

TRIM: Black alloy checkerplate on wheel guards and

STAIRCASE: Integrated staircase to access rooftop tent

WHEELS: 16" steel rims (265/75/16) with MT tyres and 12" electric brakes

TENT: Queen-size dual lift roof top tent with integrated LED lighting and USB ports, high density foam mattress Tent internal dimensions: 1520 x 2140mm

KITCHEN: Includes stainless steel sink, 2-burner Dometic® stove, 12v water pump, extension bench, front hose connection with hot water tap

SET-UP TIME: 2-5 minutes

CONSTRUCTION:

CHASSIS: Hot-dip galvanised steel 150mm x 50mm x 3mm

BODY: 3mm aluminium body, steel front steps

CAMPER HITCH: Premium AL-KO 360° 50mm hitch

SUSPENSION: Heavy-duty independent big-bore gas shocks

HUB BEARINGS: Heavy-duty, PCD 6x139.7

PAINT FINISH: Impact-resistant 2-pac in hammertone finish

JOCKEY: ARK XO 750

SPECIFICATIONS:

TOTAL LENGTH: 3,830mm (4,300mm inc. extended drawbar)

TOTAL WIDTH: 1,880mm (2,050mm inc. awning/shower tent)

TOTAL HEIGHT: 1,880mm (2,250mm to top of queen tent)

GROUND CLEARANCE: 500mm (from water tank)

WHEEL TRACK: 1,540mm

DEPARTURE ANGLE: 25.3° **RAMP OVER ANGLE:** 59°

TARE WEIGHT (DRY): 1,350kg ATM WEIGHT: 2,200kg

BALL WEIGHT: 122kg (140kg as displayed) WATER CAPACITY: 100L front tank + 70L rear tank

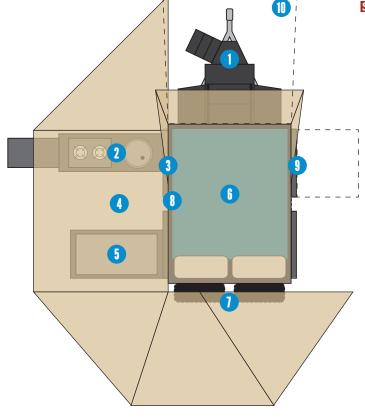
WHEELS & TYRES: 265/75 R16 MT

FRIDGE SLIDE: 96L (can be removed to fit upright fridge)

STORAGE: 3,900L (approximately)



- 1. Integrated staircase
- 6. Rooftop tent 2. Modular kitchen
- 7. Dual spare wheels
- 3. Modular pantry
- 8. Electrical control box
- 4. 270 degree awning
- Shower tent
- 5. Fridge slide
- 10. Stair covering







LIFE WITHOUT LIMITS



THE GREAT ALL-ROUNDER





FROM THE WORKSITE TO YOUR CAMPSITE.

The Xplorer camper trailer is equally useful for both work and play.

The clever modular interior has been designed with flexibility in mind. The kitchen and pantry can be easily unbolted to create a cavernous internal storage area, perfect for tools or goods.

For longer items like pipes, ladders or conduit, the roof has inbuilt tie-down points to make securing your load easy, and can support up to [x]kg.

READY FOR ANYTHING.

Whether you're heading out bush or to the beach, the Xplorer camper trailer will get you there and back without missing a beat.

Boasting a full 150mm x 50mm x 3mm galvanised chassis, 265/75 R16 mud-terrain tyres (including two full-sized spares), dual independent gas shocks and heavy-duty parallel wheel bearings, the Xplorer camper trailer will handle tough terrain with ease.

With its lightweight aluminium body, you can tow the Xplorer with basically any offroad-capable vehicle.







GO ANYWHERE. TAKE EVERYTHING.

NO MORE LADDERS.

A common complaint about camper trailers with rooftop tents is that you have to use a ladder to enter and exit your tent.

With the Xplorer, the game has totally changed. It's the first camper trailer in Australia to feature a staircase integrated into the trailer itself, making it much safer and less strenuous to access your tent.

It's one of the many clever touches that set Hardkorr camper trailers apart from the rest.



INCREDIBLY CUSTOMISABLE

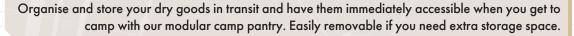
With the Xplorer camper trailer, you're not limited to a single pre-set configuration. Rather, you can customise the storage space and equipment to suit the way you want to use it.



Want a convenient integrated solution to prepare and cook meals while at camp? Just add in one of our removable modular kitchens. It's got a 2-burner gas stove and plenty of storage space for preparation.

KITCHEN









Our dual-lift hard shell rooftop tent is simple for one person to set up and pack down, and will give you an excellent night's sleep. It is easy to access via the Xplorer's integrated staircase.

ROOFTOP TENT





The Hardkorr awning is one of the largest on the market, with 13.5m2 of total coverage. It can handle up to 30kt of wind without poles, and is designed for easy single-person setup.

FEATURES:

BODY: Gullwing doors with heavy-duty gas struts, lockable compression door locks, automotive rubber weather seals, 4 x stabiliser legs (optional extra)

STORAGE: Space for 2 x 20L jerry cans, 1 x 9kg gas, 96L fridge slide, 100L water, Weber® BBQ and generator storage

12v POWER: 2 x 12v cig points, 2 x USB ports, LED lights under gullwing doors, Hardkorr solar regulator, 1 x 100AGM battery (optional LiFePO4 battery upgrades available), Hardkorr 12v lights

AWNING: (optional extra) Hardkorr 270° awning with integrated LED lighting

TRIM: Black alloy checker plate on wheel guards and side rails

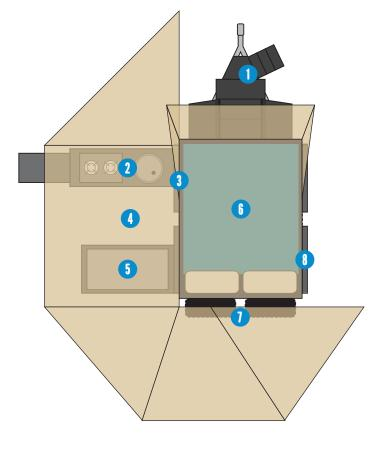
STAIRCASE: Integrated staircase to access rooftop tent

WHEELS: Steel wheels with MT tyres and 10" electric brakes (alloy wheels optional extra)

TENT: (optional extra) Queen-size dual lift roof top tent with integrated LED lighting and USB ports

EXECUTE: (optional extra) includes stainless steel sink, 2-burner Dometic® stove, 12v water pump, extension bench, front hose connection with hot water tap

SET-UP TIME: 5-10 minutes



CONSTRUCTION:

CHASSIS: Hot-dip galvanised steel 150mm x 50mm x 3mm

BODY: Aluminium

CAMPER HITCH: Premium AL-KO 360° 50mm hitch

SUSPENSION: Heavy-duty independent big-bore gas shocks

HUB BEARINGS: Heavy-duty parallel

PAINT FINISH: Impact-resistant 2-pac in hammertone finish

JOCKEY: ARK XO 750

SPECIFICATIONS:

TOTAL LENGTH: 3,900mm

TOTAL WIDTH: 1,880mm

TOTAL HEIGHT: 1,880mm

GROUND CLEARANCE: 520mm

WHEEL TRACK: 1,540mm

DEPARTURE ANGLE:

RAMP OVER ANGLE: 59°

TARE WEIGHT (DRY): 900-1,200kg (depending on configuration)

25.3°

ATM WEIGHT: 1,650kg

BALL WEIGHT: 65-100kg (depending on configuration)

WATER CAPACITY: 100

WHEELS & TYRES: 265/75 R16 MT

FRIDGE SLIDE: 96L

STORAGE: 3,900L (approximately)

- 1. Integrated staircase
- 5. Fridge slide
- 2. Modular kitchen*
- 6. Rooftop tent*
- 3. Modular pantry*
- 7. Dual spare wheels
- 4. 270 degree awning
- 8. Electrical control box

١	